

Phenom 100/E/EV Market

Phenom 100 inventory continues to rise and transactions have slowed. There are currently 29 listings, up from just five listings a year ago. Buyers are now presented with the most options in this market since Q4 of 2020. Transactions have cooled off with just three sales during the first quarter, compared to 17 that traded Q4 of 2022. As expected, the increase in inventory has caused pricing to soften for the first time since starting to climb Q2 of 2021. However, values are still up more than 40% compared to two years ago. With prices still elevated yet plenty of options to choose from, this market is now balanced for buyers and sellers.



KEY TAKEAWAY:

"With prices still elevated yet plenty of options to choose from, this market is now balanced for buyers and sellers."

Phenom 100/E/EV Market Snapshot

on Market:

29

Change in Inventory (90 Days):

+7

Fleet Size:

397

% on Market:

7.3%

Avg. TT of Aircraft Currently for Sale:

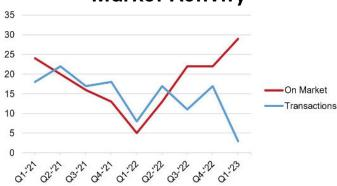
1,696

Q4 Transactions:

3

Data Courtesy of JETNET LLC

Market Activity



Current Velocity



Q1-'21 Q2-'21 Q3-'21 Q4-'21 Q1-'22 Q2-'22 Q3-'22 Q4-'22 Q1-'23 Current Velocity refers to the amount of time in months that it would take to deplete the current pre owned inventory based on the last 6 months of transaction activity



Phenom 300/E Market

Phenom 300 inventory has risen for the fourth consecutive quarter, but demand remains strong as we head into the second quarter of 2023. Inventory is up to 19 listings, up from just five a year ago. Even with the steady increase in inventory, current listings still represent less than 3% of the active fleet. The first quarter was active with 13 sales taking place, which is ahead of last year's pace. The increase in options has brought prices down slightly, with values taking roughly a 3% hit from last quarter. With demand still strong. yet a few more options to choose from, this market is balanced for buyers and sellers.



KEY TAKEAWAY:

"With demand still strong, yet a few more options to choose from, this market is balanced for buyers and sellers."

Phenom 300/E **Market Snapshot**

on Market:

19

Change in Inventory (90 Days):

Fleet Size:

701

% on Market:

2.71%

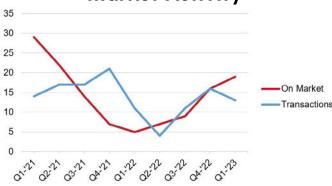
Avg. TT of Aircraft Currently for Sale:

1,361

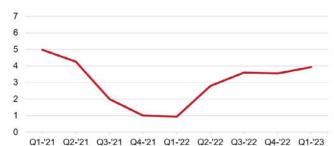
Q4 Transactions:

Data Courtesy of JETNET LLC

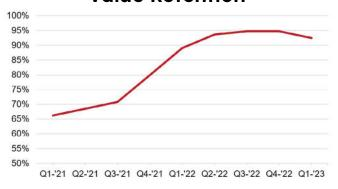
Market Activity



Current Velocity



Current Velocity refers to the amount of time in months that it would take to deplete the current pre owned inventory based on the last 6 months of transaction activity



Citation M2 Market

The Citation M2 market has slowed down from a hectic 2022. Q1 saw seven sales, which was two fewer than the previous quarter, and five fewer than a year ago. After holding steady for several quarters, inventory has increased significantly. Q1 averaged 19 units listed for sale, which is nearly double the amount available at the end of 2021. 6.2% of the fleet was available for sale in Q2. Pricing has softened slightly after having seen moderate gains in 2022. This is a good opportunity to purchase an M2, as pricing is softening, and there is an ample supply available.



KEY TAKEAWAY:

"This is a good opportunity to purchase an M2, as pricing is softening, and there is an ample supply available."

Citation M2 Market Snapshot

on Market:

19

Change in Inventory (90 Days):

+5

Fleet Size:

307

% on Market:

6.2%

Avg. TT of Aircraft Currently for Sale:

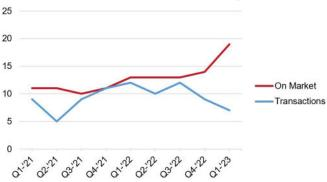
1,041

Q4 Transactions:

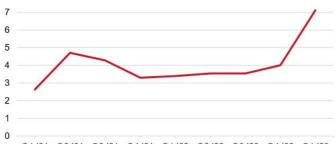
7

Data Courtesy of JETNET LLC

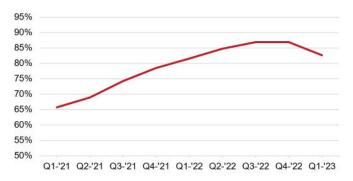
Market Activity



Current Velocity



Q1-'21 Q2-'21 Q3-'21 Q4-'21 Q1-'22 Q2-'22 Q3-'22 Q4-'22 Q1-'23 Current Velocity refers to the amount of time in months that it would take to deplete the current pre owned inventory based on the last 6 months of transaction activity



Citation CJ2/+ Market

The CJ2 series market continues to be tight. Q1 averaged 16 aircraft listed for sale, which is six more than a year ago, but less than half of the levels of 2020. The 16 aircraft listed for sale represents 3.5% of the active fleet. There were 11 sales in Q1, which is three fewer than the previous quarter, and two fewer than a year ago. Pricing in this market has decreased slightly after moderate price gains in 2021 and 2022. This is a good opportunity for buyers, as inventory has increased, and pricing has started to soften.



KEY TAKEAWAY:

"This is a good opportunity for buyers, as inventory has increased, and pricing has started to soften."

Citation CJ2/+ Market Snapshot

on Market:

16

Change in Inventory (90 Days):

-1

Fleet Size:

457

% on Market:

3.5%

Avg. TT of Aircraft Currently for Sale:

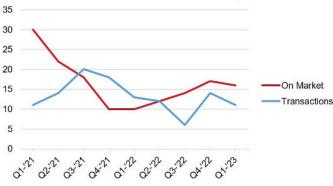
3,800

Q4 Transactions:

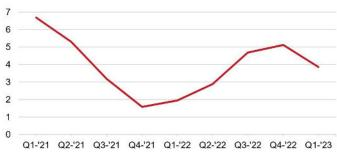
11

Data Courtesy of JETNET LLC

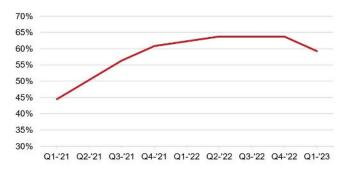
Market Activity



Current Velocity



Current Velocity refers to the amount of time in months that it would take to deplete the current pre owned inventory based on the last 6 months of transaction activity



Citation CJ3/+ Market

After rising for three quarters, the number of Citation CJ3 series aircraft available for sale has dropped significantly. QI saw an average of 19 aircraft listed for sale, which was seven fewer than the previous quarter. Just 3% of the CJ3 series market is available for sale. 14 units traded last quarter, which is four more than the previous quarter, and nine more than a year ago. After significant price increases, pricing for this market has decreased slightly. This is still a good time to sell a CJ3 series aircraft, as pricing still remains strong, and inventory has decreased.



KEY TAKEAWAY:

"This is still a good time to sell a CJ3 series aircraft, as pricing still remains strong, and inventory has decreased."

Citation CJ3/+ Market Snapshot

on Market:

19

Change in Inventory (90 Days):

-7

Fleet Size:

641

% on Market:

3%

Avg. TT of Aircraft Currently for Sale:

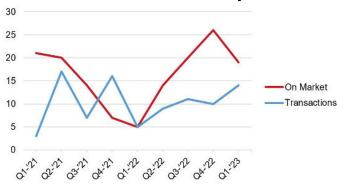
2,852

Q4 Transactions:

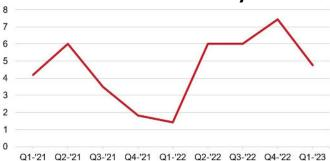
14

Data Courtesy of JETNET LLC

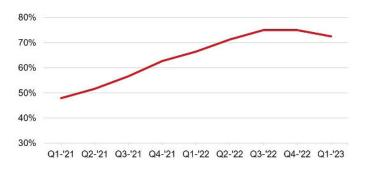
Market Activity



Current Velocity



Current Velocity refers to the amount of time in months that it would take to deplete the current pre owned inventory based on the last 6 months of transaction activity



Citation CJ4 Market

The Citation CJ4 market continues to be active. QI averaged ten units available for sale, which is one more than last quarter, and the most offered for sale in two years. The number available for sale represents 3.4% of the active fleet. Seven sold in QI, which is one fewer than the previous quarter, and the same number as a year ago. Pricing has started to soften after having seen moderate gains in the previous seven quarters. This would be a good time to sell a CJ4, as the inventory is relatively tight, and prices are still strong.



KEY TAKEAWAY:

"This would be a good time to sell a CJ4, as the inventory is relatively tight, and prices are still strong."

Citation CJ4 Market Snapshot

on Market:

10

Change in Inventory (90 Days):

+]

Fleet Size:

340

% on Market:

3.4%

Avg. TT of Aircraft Currently for Sale:

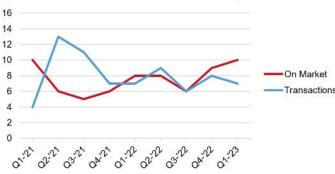
2,798

Q4 Transactions:

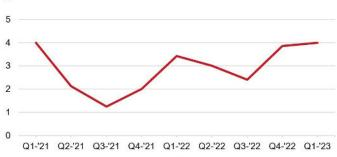
7

Data Courtesy of JETNET LLC

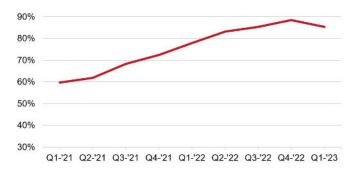
Market Activity



Current Velocity



Current Velocity refers to the amount of time in months that it would take to deplete the current pre owned inventory based on the last 6 months of transaction activity





ABOUT ELLIOTT JETS

Elliott Jets embraces the same values as our parent organization, Elliott Aviation: unmatched quality, uncompromising integrity and unbeatable customer service. We promise to deliver an elevated brokerage, sales and acquisition experience. We are committed to provide our clients the highest level of service with integrity and passion.

OUR CORE VALUES

UNMATCHED QUALITY / UNCOMPROMISING INTEGRITY / UNBEATABLE CUSTOMER SERVICE

RESEARCH TEAM



JIM BECKER Accredited Senior Appraiser Elliott Jets 515.285.6553 jbecker@elliottjets.com



MIKE FISCHER Market Analyst Elliott Jets 605.380.5953 mfischer@elliottjets.com



OUR PARENT COMPANY: ELLIOTT AVIATION

As an Elliott Jets customer, you have access to some of the most knowledgeable technical representatives in the industry. The parent company of Elliott Jets, Elliott Aviation, is a leading aviation MRO service business, providing the industry's highest quality business aviation solutions whose portfolio of companies has five locations. Whether or not you choose to use Elliott Aviation for aftermarket services, you have the option to interact with our technical service representatives to help guide your decisions throughout the transaction, helping you avoid any pitfalls before they arise. Our one-stop-shop in Moline, IL is an ISO 9001:2015 and AS9100D facility, ensuring the highest-level of quality standards and processes available.

ELLIOTTJETS

BROKERAGE & ACQUISITION SERVICES

When you choose Elliott Jets to buy or sell an aircraft for your company, you are trusting our unrivaled reputation of creating successful aircraft transactions for 85 years. Our in-depth market knowledge, technical expertise and access to a worldwide network of buyers and sellers are continually proven by our success in brokering, acquiring and selling aircraft all over the world. Our customercentric sales process includes accurate pricing, in-depth log book reviews, aggressive marketing, negotiation – even pre-buy and closing assistance. All of this is designed to get you the best possible deal on your next aircraft transaction.

APPRAISAL SERVICES

Our Appraisal services offer you one of the only Aircraft Appraisers that is Accredited by the American Society of Appraisers.

We accurately value aircraft by comparing them to other aircraft that have actually sold and include adjustments that could dramatically affect the value of an airplane. What does this mean for you? We will get you the most accurate value for your aircraft in the industry.

THE VALUE OF ACCURATE MARKET PRICING IS INVALUABLE

The incremental costs of longer hold times for your aircraft can be significant; why not learn more about how we continue to out perform median days on the market? Selling your aircraft fast is important, getting a fair market value is critical.

When you work with the team at Elliott Jets, you benefit from our more than eight decades of successful aircraft transactions. Take advantage of our experience, you'll get more out of your aircraft while spending less time on the market! Our researched and accurate market pricing has given us a proven track record of selling aircraft and maximizing aircraft values.

RECENT TRANSACTIONS



Learjet 45XR Year: 2011



Citation X Year: 2002



Phenom 300E Year: 2020

ELLIOTTJETS+

ELLIOTT JETS SALES TEAM & TERRITORY MAP



Todd Jackson Vice President of Acquisitions (612) 382-0386



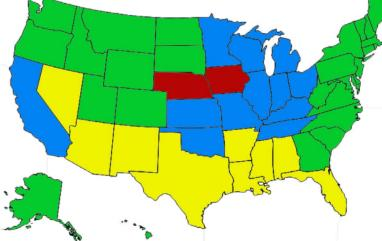
Jim Mitchell Executive Sales Director (612) 787–5676



Steve Davis Executive Sales Director + TBM Sales (515) 865-2790



Eric Hammer Executive Sales Director (336) 553-8888





Jim Becker Accredited Senior Appraiser



Mike Fischer Market Analyst



Lynnette Olson Sales & Marketing Administrator



Dawn Randall Marketing Manager



Meghan Welch Sales Support



Mike Saathoff Engine & Accessory Technical Support





ELLIOTTJETS+

ELLIOTTJETS.COM | 844.937.5387